2021-2022 FAFSA

You will need:

- You will need Social Security numbers
- 2019 income tax forms
- 2019 w-2s
- Balance on assets
- List of 10 colleges/universities

Student FSA ID Username or email: Password: Parent FSA ID (only 1 parent) Username or email: Password:	
SAFE KEY:	

1. www.fafsa.ed.gov

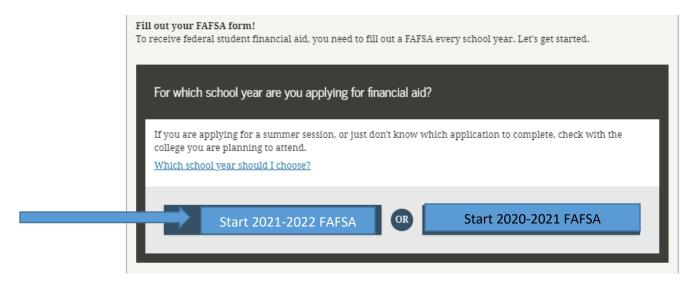


2. Create your FSA ID for the student and 1 parent

When you try to log on, it will ask you for our FSA ID – just create one for you and then have one parent create a FSA ID.

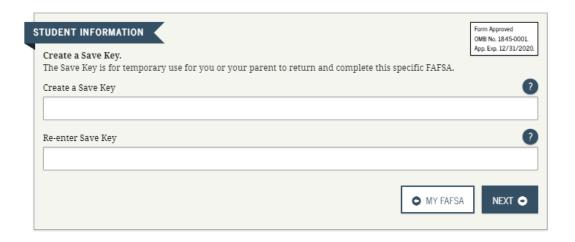
Log in to the FAFSA Only students may use their FSA ID to log in. Pare- entering the student's identifiers. Parents and oth the student started using the Save Key that the stu	ers can also work on	art a FAFSA for a student by a FAFSA form or correction	Form Approved OMB No. 1845-0001 App. Exp. 12/31/2020.		
I am the student	OR	I am a parent, preparer, or sturn Freely Associated State	dent from a		
Do not log in with the FSA ID if you are not the student. © Create one or login using the student's identifiers.					
The student's FSA ID Username or Verified E-ma Forgot Username The student's FSA ID Password Forgot Password			•		
			NEXT •		

3. Start the 2021 – 2022 FAFSA



4. Save Key

create a 4-digit number that both parent and student can use to access the application, just another security measure.



5. Fill out all questions on the application.

Be sure you are entering the student information under student information

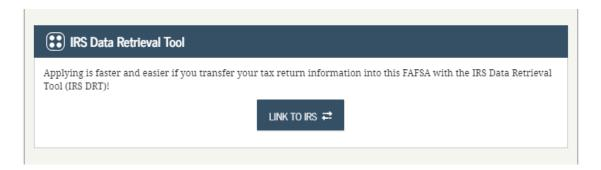


*Once you enter High School name, hit the search button and select Hendrickson High School

Be sure you are entering the parent information under parent information



6. Transfer your 2019 tax information



• Since you'll probably already have filed your 2019 use the IRS Data Retrieval Tool (DRT).

You will need to have your W-2 as well to report individual's money earned amount

• You **cannot use** your 2020 tax information.

6. Records of your untaxed income

The FAFSA questions about untaxed income may or may not apply to you.

child support received amount

interest income amount

veterans noneducation benefits.

7. Records of your assets (money)

You should report the current amounts as of the date you sign the FAFSA form, rather than reporting the 2019 tax year amounts.

Checking account balance

Saving account balance

Stocks and bonds balance

Additional Real estate (not including your homestead-home where you live)

8. List of the school(s) you are interested in attending

Be sure to add any college you're considering, even if you haven't applied or been accepted yet, you can list up to 10 schools at a time.

6
7.
8.
9.
10.

9. student and parent sign the FAFSA by using their FSA ID

10. SUBMIT